Ex db IIC INSTRUMENT ENCLOSURES AND TERMINAL BOXES



INSTRUMENT ENCLOSURES





TERMINAL BOXES

Instrument and terminal boxes are used to contain instruments, measurement devices and terminals. Suitable to be used in potentially explosive areas zone 1,21 and zone 2,22 these products are available both in copper-free aluminium or SS316L material.

Combustion and Energy Ex db IIC enclosures are ATEX, IECEx, Tr Cu and INMETRO certified.



INSTRUMENT ENCLOSURES TECHNICAL SPECIFICATIONS





MATERIAL

Enclosure material: Copper free aluminium or stainless steel AISI 316L

Ex CODE

Ex marking: Ex marking:

Ex db IIC T6 ... T4 Gb

Ex tb IIIC T85°C ... T135°C Db

MECHANICAL FEATURES

Degree of protection: IP66

Temperature: -50°C to +85°C

Threaded holes: ISO Metric / ANSI B1.20.1 NPT

ELECTRICAL FEATURES

Max. rated voltage: 690 VAC / VDC
Max. rated impulse voltage: 8 kV (max. 10 sec.)

Frequency: 50 / 60 Hz

Maximum rated current: 109 A

Max. rated cross section: 35 sqmm

EX FEATURES

Standards: EN 60079-0 / EN 60079-1 / EN 60079-31

IEC 60079-0 / IEC 60079-1 / IEC 60079-31

Suitable for: Zone 1 / Zone 2 / Zone 21 / Zone 22

CERTIFICATES NOTE

FTZÚ 15.0035X

Certificates Number: Ex FTZÚ 15 ATEX 0182X Certificate for Group I available.

TR Cu certificate available upon request

INMETRO certificate available upon request



Web

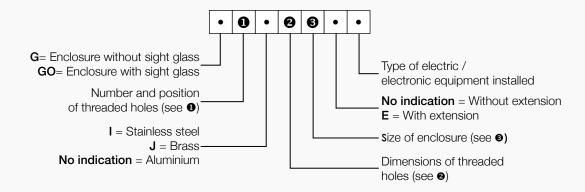
www.ce2k.com - info@ce2k.com

Contacts

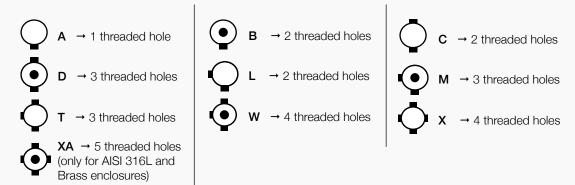
Ph: +39 0341.260926

INSTRUMENT ENCLOSURES TECHNICAL SPECIFICATIONS

TYPE DESIGNATION OF INSTRUMENT ENCLOSURES



Number and position of threaded holes (for Stainless steel and brass instument enclosures):



2 Dimensions of threaded holes:

1 = 1/2" NPT	20 = M20x1.5	K = Mixed
2 = 3/4" NPT	25 = M25x1.5	In case of entries having different threading and/
3 = 1" NPT	32 = M32x1.5	or dimensions on the same enclosure, the marking
4 = 1.1/4" NPT	40 = M40x1.5	will include the letter "K" and the layout of the thre-
5 = 1.1/2" NPT	50 = M50x1.5	aded holes will be attached to the operating and
6 = 2" NPT	63 = M63x1.5	maintenance manual.

Size of the enclosures (all dimensions ± 3 mm):

AISI 316L and Brass Enclosures

www.ce2k.com - info@ce2k.com

4 = Ø 71 mm;
$6 = \emptyset 90 \text{ mm};$
6A = \emptyset 90 mm;
$7 = \emptyset$ 112 mm;
$8 = \emptyset 131 \text{ mm}$;
$9 = \emptyset 146 \text{ mm}$

Aluminium Enclosures

$4 = \emptyset 71mm;$
$6 = \emptyset 90 \text{ mm};$
$6A = \emptyset 90 \text{ mm};$
$8 = \emptyset 130 \text{ mm};$
$9 = \emptyset 145 \text{ mm}$;

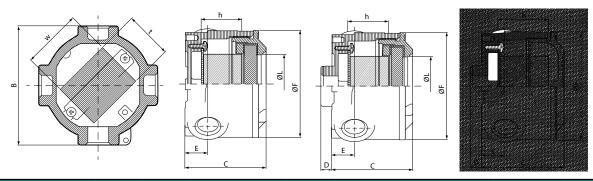


Web

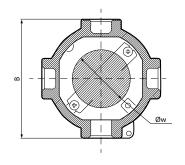
Contacts

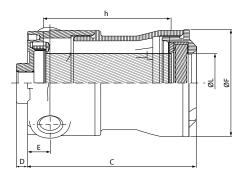
Ph: +39 0341.260926

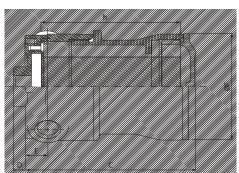
AISI 316L INSTRUMENT ENCLOSURES DRAWINGS AND DIMENSIONS



	WITH / WITHOUT WINDOW AND WITHOUT EXTENSION											
External dimensions (mm)								Max. dimensions apparatus (mm)				
⑤ Size	В	С	D	Е	ØF	ØL	h	h (no window)	w	t		
4	80	69	9	20	71	30	30	40	30	28		
6	100	68	9,5	22,5	90	50	30	40	50	35		
6A	100	73	9,5	22,5	90	50	35	45	50	35		
7	126	82	11	24	112	65	40	50	65	45		
8	145	99	9,5	27	131	70	55	65	70	60		
9	161	115	9,5	27	146	85	65	80	85	65		







WITH / WITHOUT WINDOW AND WITH EXTENSION											
		External	dimens	ions (mn	Max. dimensions apparatus (mm)						
§ Size	В	С	D	Е	ØF	ØL	h	h (no window)	Øw		
4	80	129	9	20	71	30	75	90	30		
6	100	118 ÷ 143	9,5	22,5	90	50	70 ÷ 95	80 ÷ 105	50		
6A	100	123 ÷ 148	9,5	22,5	90	50	75 ÷ 100	85 ÷ 110	50		
7	126	132 ÷ 172	11	24	112	65	80 ÷ 120	90 ÷ 130	65		
8	145	149 ÷ 189	9,5	27	131	70	90 ÷ 130	65	70		
9	161	165 ÷ 215	9,5	27	146	85	100 ÷ 150	80	85		

Dimensions and weights are approximate and subject to change without notice.

www.ce2k.com - info@ce2k.com

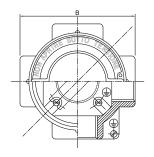


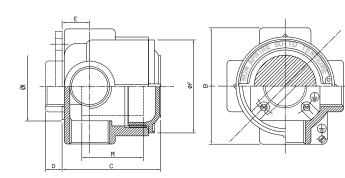
Web

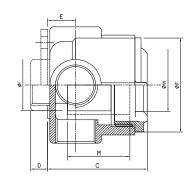
Contacts

Ph: +39 0341.260926

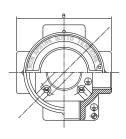
ALUMINIUM INSTRUMENT ENCLOSURES DRAWINGS AND DIMENSIONS

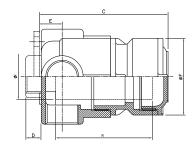


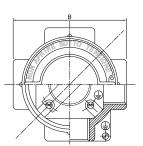


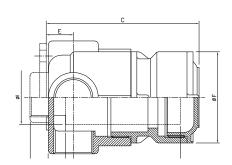


WITH / WITHOUT WINDOW AND WITHOUT EXTENSION										
		E	xternal dim	Max. dimensions apparatus						
Size	В	С	D	Е	ØF	Øw	M (mm)	M (mm) (no window)	ØI	
4	80	77	9	20	70	38	22	49	44	
6	100	78	8	20	90	50	23	49	64	
6A	100	86	8	23	90	50	30	57	64	
8	138	113	14	32	130	82	46	80	96	
9	150	126	14	36	145	96	52	90	106	









WITH / WITHOUT WINDOW AND WITH EXTENSION											
		Ex	ternal dime	ensions (m		Max. dimensions apparatus					
3 Size	В	С	D	Е	ØF	Øw	M (mm)	M (mm) (no window)	ØI		
4	80	121	9	20	70	38	82	103	44		
6	100	141	8	20	90	50	98	123	64		
6A	100	148	8	23	90	50	105	131	64		
8	138	185	14	32	130	82	138	168	96		
9	150	205	14	36	145	96	153	188	106		

Dimensions and weights are approximate and subject to change without notice.



Web

www.ce2k.com - info@ce2k.com

Contacts

Ph: +39 0341.260926